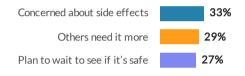
### In March 2022, 15,599 People in Bangladesh responded to the survey What percent of unvaccinated respondents plan to get vaccinated? Bangladesh



In Bangladesh, 74% of unvaccinated respondents say they will definitely or probably get vaccinated.

# What are the reasons driving vaccine hesitancy?



### What are the most trusted sources of information in Bangladesh?

CDC/WHO Scientists and health experts Friends and Family

# What are the structural barriers to vaccination among the unvaccinated?

Limited internet or phone access	l
Appointment times did not work	I
Need childcare	I

ess Insufficient Data ork Insufficient Data are Insufficient Data

69%

62%

49%

### Will respondents vaccinate their oldest child under age 18, when eligible?\*

82% of respondents in Bangladesh say that they plan to vaccinate their oldest child under age 18 when eligible.



# What COVID-19 related topics do people want more information about?

How to maintain my mental health
Employment or other economic and Financial issues
The economic impact of COVID-19 to me personally



### Are health workers in Bangladesh vaccinated?

#### 99%

of surveyed health workers are vaccinated Insufficient sample size to display breakdown of these data.

\*Question asked of respondents was changed between December and January





# facebook



Carnegie Mellon University DELPHI GROUP



### 669

People in Barisal responded to the survey

The weighted percentages presented in this PDF are based on one month of responses to the COVID-19 Trends and Impact Survey. On the live dashboard, data are presented in 2-week data collection periods so they will not be directly comparable. For more information on methodology and FAQs visit <u>covidbehaviors.org</u>.

#### What percent of unvaccinated respondents plan to get vaccinated?



In Barisal, N/A of unvaccinated respondents say they will definitely or probably get vaccinated.

### What are the reasons driving vaccine hesitancy?

Insufficient Data	Concerned about the cost
Insufficient Data	Don't like vaccines
Insufficient Data	Don't know if vaccine will work

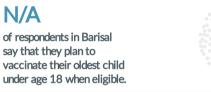
### What are the most trusted sources of information in Barisal?



### What are the structural barriers to vaccination among the unvaccinated?

Insufficient Data	Limited internet or phone access
Insufficient Data	Appointment times did not work
Insufficient Data	Need childcare

### Will respondents vaccinate their oldest child under age 18, when eligible?\*



39%

39%

38%

### What COVID-19 related topics do people want more information about?

Employment or other economic and Financial issues	
The economic impact of COVID-19 to me personally	
Different types of vaccines	

#### How worried are you about getting COVID?

<b>20%</b> A great deal	<b>21%</b> A moderate amount	<b>21%</b> A little	<b>38%</b> Not at all

\*Question asked of respondents was changed between December and January



### 3.196 **People in Chittagong** responded to the survey

The weighted percentages presented in this PDF are based on one month of responses to the COVID-19 Trends and Impact Survey. On the live dashboard, data are presented in 2-week data collection periods so they will not be directly comparable. For more information on methodology and FAQs visit covidbehaviors.org.

#### What percent of unvaccinated respondents plan to get vaccinated?



In Chittagong, N/A of unvaccinated respondents say they will definitely or probably get vaccinated.

#### What are the reasons driving vaccine hesitancy?

Insufficient Data	Concerned about the cost
Insufficient Data	Don't like vaccines
Insufficient Data	Don't know if vaccine will work

#### What are the most trusted sources of information in Chittagong?



#### What are the structural barriers to vaccination among the unvaccinated?

Insufficient Data	Limited internet or phone access
Insufficient Data	Appointment times did not work
Insufficient Data	Need childcare

Will respondents vaccinate their oldest child under age 18, when eligible?\*

79% of respondents in Chittagong say that they plan to vaccinate their oldest child under age 18 when eligible.



#### What COVID-19 related topics do people want more information about?

How to maintain my mental health	39%
Employment or other economic and Financial issues	38%
The economic impact of COVID-19 to me personally	36%

#### How worried are you about getting COVID?

<b>20%</b> A great deal	<b>24%</b> A moderate amount	27% A little	<b>29%</b> Not at all

\*Question asked of respondents was changed between December and January





# facebook



**Carnegie Mellon University DELPHI GROUP** 



### 6,401

People in Dhaka responded to the survey

The weighted percentages presented in this PDF are based on one month of responses to the COVID-19 Trends and Impact Survey. On the live dashboard, data are presented in 2-week data collection periods so they will not be directly comparable. For more information on methodology and FAQs visit <u>covidbehaviors.org</u>.

#### What percent of unvaccinated respondents plan to get vaccinated?



In Dhaka, 74% of unvaccinated respondents say they will definitely or probably get vaccinated.

### What are the reasons driving vaccine hesitancy?

Insufficient Data	Concerned about the cost
Insufficient Data	Don't like vaccines
Insufficient Data	Don't know if vaccine will work

### What are the most trusted sources of information in Dhaka?

CDC/WHO Scientists and health experts Friends and Family

### What are the structural barriers to vaccination among the unvaccinated?

Limited internet or phone access	
Appointment times did not work	
Need childcare	

rk Insufficient Data rk Insufficient Data re Insufficient Data

67%

63%

48%

### Will respondents vaccinate their oldest child under age 18, when eligible?\*

84% of respondents in Dhaka say that they plan to vaccinate their oldest child under age 18 when eligible.



47%

43%

42%

### What COVID-19 related topics do people want more information about?

How to maintain my mental health
Employment or other economic and Financial issues
The economic impact of COVID-19 to me personally

#### Are health workers in Dhaka vaccinated?

#### 99%

of surveyed health workers are vaccinated Insufficient sample size to display breakdown of these data.

\*Question asked of respondents was changed between December and January





# facebook



Carnegie Mellon University DELPHI GROUP



Contact: ccpinfo@jhu.edu

### 1,506

People in Khulna responded to the survey

The weighted percentages presented in this PDF are based on one month of responses to the COVID-19 Trends and Impact Survey. On the live dashboard, data are presented in 2-week data collection periods so they will not be directly comparable. For more information on methodology and FAQs visit <u>covidbehaviors.org</u>.

#### What percent of unvaccinated respondents plan to get vaccinated?



In Khulna, N/A of unvaccinated respondents say they will definitely or probably get vaccinated.

### What are the reasons driving vaccine hesitancy?

Insufficient Data	Concerned about the cost
Insufficient Data	Don't like vaccines
Insufficient Data	Don't know if vaccine will work

### What are the most trusted sources of information in Khulna?



### What are the structural barriers to vaccination among the unvaccinated?

Limited internet or phone access	Insuffici
Appointment times did not work	Insuffici
Need childcare	Insuffici

71% 59% 51%

access Insufficient Data

Insufficient Data

### Will respondents vaccinate their oldest child under age 18, when eligible?\*

81% of respondents in Khulna say that they plan to vaccinate their oldest child under age 18 when eligible.



### What COVID-19 related topics do people want more information about?

Employment or other economic and Financial issues	43%
How to maintain my mental health	39%
Different types of vaccines	36%

#### How worried are you about getting COVID?

<b>24%</b> A moderate	<b>24%</b> A little	<b>31%</b> Not at all
		A moderate A little

\*Question asked of respondents was changed between December and January





# facebook



Carnegie Mellon University DELPHI GROUP



Contact: ccpinfo@jhu.edu

### 484

People in Mymensingh responded to the survey

The weighted percentages presented in this PDF are based on one month of responses to the COVID-19 Trends and Impact Survey. On the live dashboard, data are presented in 2-week data collection periods so they will not be directly comparable. For more information on methodology and FAQs visit <u>covidbehaviors.org</u>.

#### What percent of unvaccinated respondents plan to get vaccinated?



In Mymensingh, N/A of unvaccinated respondents say they will definitely or probably get vaccinated.

### What are the reasons driving vaccine hesitancy?

Insufficient Data	Concerned about the cost
Insufficient Data	Don't like vaccines
Insufficient Data	Don't know if vaccine will work

### What are the most trusted sources of information in Mymensingh?



### What are the structural barriers to vaccination among the unvaccinated?

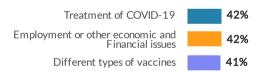
Limited internet or phone access	Insufficient Data
Appointment times did not work	Insufficient Data
Need childcare	Insufficient Data

Will respondents vaccinate their oldest child under age 18, when eligible?\*

N/A of respondents in Mymensingh say that they plan to vaccinate their oldest child under age 18 when eligible.



### What COVID-19 related topics do people want more information about?



### How worried are you about getting COVID?

<b>20%</b> A great deal	<b>26%</b> A moderate amount	23% A little	<b>31%</b> Not at all

\*Question asked of respondents was changed between December and January





# facebook



Carnegie Mellon University DELPHI GROUP



### 1.408

People in Rajasahi responded to the survey The weighted percentages presented in this PDF are based on one month of responses to the COVID-19 Trends and Impact Survey. On the live dashboard, data are presented in 2-week data collection periods so they will not be directly comparable. For more information on methodology and FAQs visit covidbehaviors.org.

#### What percent of unvaccinated respondents plan to get vaccinated?



In Rajasahi, N/A of unvaccinated respondents say they will definitely or probably get vaccinated.

#### What are the reasons driving vaccine hesitancy?

Insufficient Data	Concerned about the cost
Insufficient Data	Don't like vaccines
Insufficient Data	Don't know if vaccine will work

#### What are the most trusted sources of information in Rajasahi?

CDC/WHO Scientists and health experts Government health authorities

# 46%

#### What are the structural barriers to vaccination among the unvaccinated?

Insuffi	Limited internet or phone access
Insuffi	Appointment times did not work
Insuffi	Need childcare

cient Data icient Data cient Data

71%

60%

#### Will respondents vaccinate their oldest child under age 18, when eligible?\*

N/A of respondents in Rajasahi say that they plan to vaccinate their oldest child under age 18 when eligible.



#### What COVID-19 related topics do people want more information about?

38%
37%
35%

#### How worried are you about getting COVID?

<b>16%</b> A great deal	<b>16%</b> A moderate amount	35% A little	<b>33%</b> Not at all

\*Question asked of respondents was changed between December and January





# facebook



**Carnegie Mellon University DELPHI GROUP** 



### 1,009

People in Rangur responded to the survey

The weighted percentages presented in this PDF are based on one month of responses to the COVID-19 Trends and Impact Survey. On the live dashboard, data are presented in 2-week data collection periods so they will not be directly comparable. For more information on methodology and FAQs visit <u>covidbehaviors.org</u>.

#### What percent of unvaccinated respondents plan to get vaccinated?

74%

69%



In Rangur, N/A of unvaccinated respondents say they will definitely or probably get vaccinated.

### What are the reasons driving vaccine hesitancy?

Insufficient Data	Concerned about the cost
Insufficient Data	Don't like vaccines
Insufficient Data	Don't know if vaccine will work

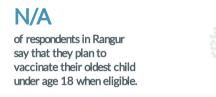
### What are the most trusted sources of information in Rangur?



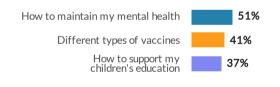
### What are the structural barriers to vaccination among the unvaccinated?

Insufficient Data	Limited internet or phone access
Insufficient Data	Appointment times did not work
Insufficient Data	Need childcare

Will respondents vaccinate their oldest child under age 18, when eligible?\*



### What COVID-19 related topics do people want more information about?



#### How worried are you about getting COVID?

<b>18%</b> A great deal	<b>21%</b> A moderate amount	22% A little	<b>40%</b> Not at all

\*Question asked of respondents was changed between December and January





# facebook



Carnegie Mellon University DELPHI GROUP



Contact: ccpinfo@jhu.edu

### 926

People in Sylhet responded to the survey

The weighted percentages presented in this PDF are based on one month of responses to the COVID-19 Trends and Impact Survey. On the live dashboard, data are presented in 2-week data collection periods so they will not be directly comparable. For more information on methodology and FAQs visit <u>covidbehaviors.org</u>.

#### What percent of unvaccinated respondents plan to get vaccinated?

76%

59%

52%



In Sylhet, N/A of unvaccinated respondents say they will definitely or probably get vaccinated.

### What are the reasons driving vaccine hesitancy?

Insufficient Data	Concerned about the cost
Insufficient Data	Don't like vaccines
Insufficient Data	Don't know if vaccine will work

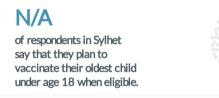
### What are the most trusted sources of information in Sylhet?

CDC/WHO Scientists and health experts Friends and Family

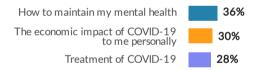
### What are the structural barriers to vaccination among the unvaccinated?

Insufficient Data	Limited internet or phone access
Insufficient Data	Appointment times did not work
Insufficient Data	Need childcare

Will respondents vaccinate their oldest child under age 18, when eligible?\*



### What COVID-19 related topics do people want more information about?



#### How worried are you about getting COVID?

<b>18%</b> A great deal	<b>24%</b> A moderate amount	35% A little	<b>23%</b> Not at all

\*Question asked of respondents was changed between December and January





# facebook



Carnegie Mellon University DELPHI GROUP

